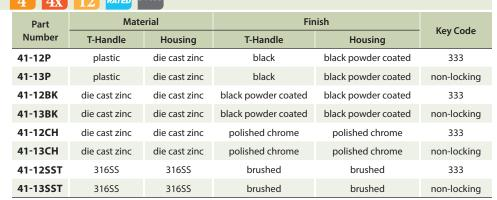
## **T-Handle Quarter-turn Latches**

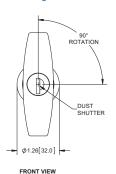


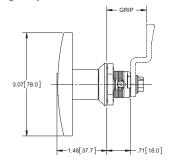




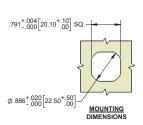


- > assembly includes body nut, cam retaining screw, and seals (1 internal o-ring and a face gasket)
- ▶ cams sold separately. See pg. 128 for cams & grip dimension
- ▶ intended for NEMA type 12 enclosure requirements; NEMA 4, 4X for stainless steel, non-locking part
- ▶ locking version includes (2) ringed keys and stainless steel lock face and dust shutter





RIGHT SIDE VIEW



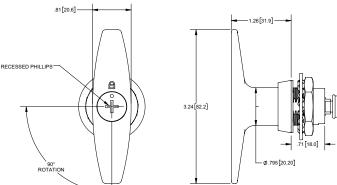
**T-Handle Quarter Turn Latch** 





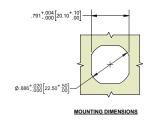






Part Number	Material	Finish
41-28BK	die cast zinc	black powder coated

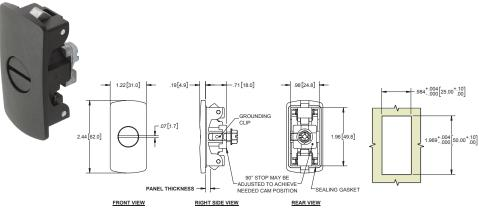
▶ see pg 128 for cams and grip dims.



## Plastic Snap-in Quarter-turn Latches







Part No.	Material	Panel Thickness
41P-51	black plastic housing and plug	.0315 [.800]0590 [ 1.500]
41P-52		.0512 [1.300]0787 [2.000]
41P-53		.0709 [1.800]0984 [2.500]
41P-54		.0906 [2.300]1181 [3.000]
41P-55		.1102 [2.800]1378 [3.500]

- ▶ cams sold separately. See pg. 128 for cams & grip dimensions (straight or offset-out cams only)
- snap-in installation
- includes stainless steel grounding clip