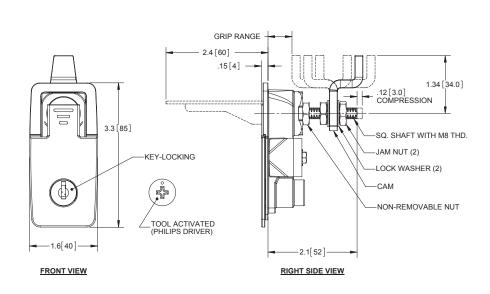
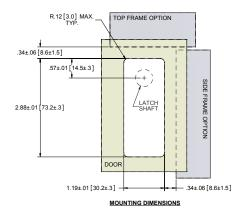
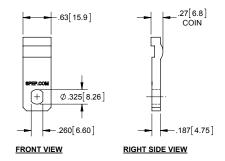
# **Flush Lift and Turn Compression Latches**











COINED STRAIGHT CAM
PART NO. 5C11
(SOLD SEPARATELY)

#### **Features**

- ▶ includes:
  - ▶ (1) mounting bracket
- ▶ (1) mounting screw
- ▶ (1) cam
- ▶ (2) lock washers
- ▶ (2) jam nuts
- ➤ (2) ringed brass keys, nickel plated, key code CH751
- ▶ material: die cast zinc
- spring loaded lever
- ▶ gasket available separately, part no. 8-1G
- straight steel, zinc plated cam available separately (part no. **5C11**). See illustration below.
- ► NEMA 4/IP66 sealing is achieved when **8-1G** gasket is used and sealing is applied to mounting screw

## **Non-Locking Latches**

Part Number		Grip Range				
Polished	Polished Black		Cam Offset In		Cam Offset Out	
Chrome	Powder	Chrome	Min.	Max.	Min.	Max.
8-10CH-4	8-10BK-4	8-10TC-4	1.02 [25.9]	1.41 [35.8]	1.41 [35.8]	1.81 [46.0]
8-10CH-8	8-10BK-8	8-10TC-8	.63 [16.0]	1.02 [25.9]	1.81 [46.0]	2.20 [55.9]
8-10CH-12	8-10BK-12	8-10TC-12	.23 [5.8]	.63 [16.0]	2.20 [55.9]	2.59 [65.8]

## **Key-Locking Latches**

					-	_
Part Number			Grip Range			
Polished	Black Powder	Textured Chrome	Cam Offset In		Cam Offset Out	
Chrome			Min.	Max.	Min.	Max.
8-12CH-4	8-12BK-4	8-12TC-4	1.02 [25.9]	1.41 [35.8]	1.41 [35.8]	1.81 [46.0]
8-12CH-8	8-12BK-8	8-12TC-8	.63 [16.0]	1.02 [25.9]	1.81 [46.0]	2.20 [55.9]
8-12CH-12	8-12BK-12	8-12TC-12	.23 [5.8]	.63 [16.0]	2.20 [55.9]	2.59 [65.8]

### **Tool Activated Latches**

Part Number			Grip Range			
Polished	Black	Textured	Cam Offset In		Cam Offset Out	
Chrome	Powder	Chrome	Min.	Max.	Min.	Max.
8-14CH-4	8-14BK-4	8-14TC-4	1.02 [25.9]	1.41 [35.8]	1.41 [35.8]	1.81 [46.0]
8-14CH-8	8-14BK-8	8-14TC-8	.63 [16.0]	1.02 [25.9]	1.81 [46.0]	2.20 [55.9]
8-14CH-12	8-14BK-12	8-14TC-12	.23 [5.8]	.63 [16.0]	2.20 [55.9]	2.59 [65.8]