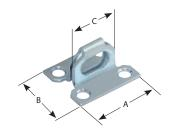
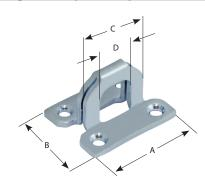
## **Standard Stamped Staples (Steel)**

Part Number	Plate Thickness	Staple Thickness	Α	В	С	Screw Size	Finish
2805	.079 [2.01]	.25 [6.35]	1.63 [41.4]	1.36 [34.5]	1.13 [28.7]	#7	zinc plated
280T-01	.039 [1.00]	.16 [4.06]	1.00 [25.4]	.69 [17.5]	.69 [17.5]	#4	zinc plated
280U	.067 [1.70]	.16 [4.06]	1.20 [30.5]	1.08 [27.4]	.90 [22.9]	#6	zinc plated



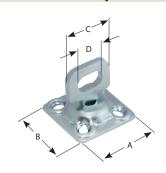
## **Large Stamped Staple (Steel)**

Part Number	Plate Thickness	Staple Dia./ Thickness	Α	В	С	D	Screw Size	Finish
20111	.152	.365	2.26	1.86	1.57	.85	#0	zinc
281U	[3.86]	[9.27]	[57.4]	[47.2]	[39.9]	[21.6]	#9	plated



## **Swivel Staple (Steel)**

Part Numbe	Plate Thickness	Staple Dia./ Thickness	А	В	С	D	Screw Size	Finish
2835	.079 [2.00]	1.77 [4.50]	1.50 [38.1]	1.50 [38.1]	1.06 [26.9]	.63 [16.0]	#7	zinc plated



## **Single Point Padlock Type Hasp Latch (Steel)**

Part Number	Material	Finish
295	steel	zinc plated

- concealed ball and spring prevent hasp disengaging from staple when padlock is not attached
- ▶ accommodates lock shackles of up to Ø.312 [7.92]
- ▶ for doors up to .38 [9.5] thick

